

# **ASSEMBLY INSTRUCTION**

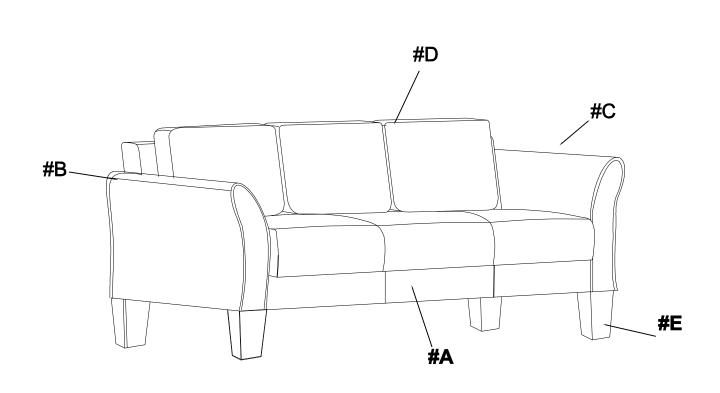
ITEM NO.: 9209DG/SN/NFPT/NFNV-3 SOFA



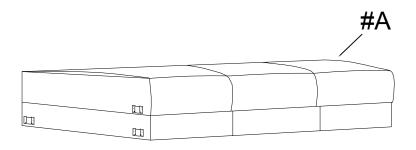
Back rest,arms and support bar are packed in the bottom of seat, Legs and hardware are stored in box, please take out for assembly.

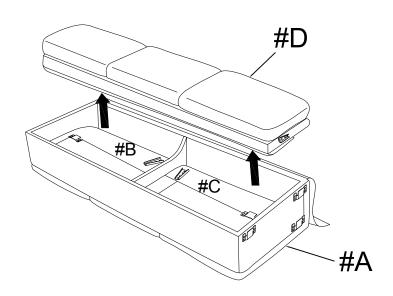
NOTE: Do not use power tools for assembly. Power tools increase the risk of over tightening which lead to splitting or cracking the wood.

NO.	DRAWING	QTY	DESCRIPTION
Α		1	Seat
В		1	LSF Armrest
С		1	RSF Armrest
D		1	Back rest
Е		4	Plastic Leg
F		1	Support bar
G		2	Bolts + Spring washer + Washer
Н		1	Allen key



## STEP 1:



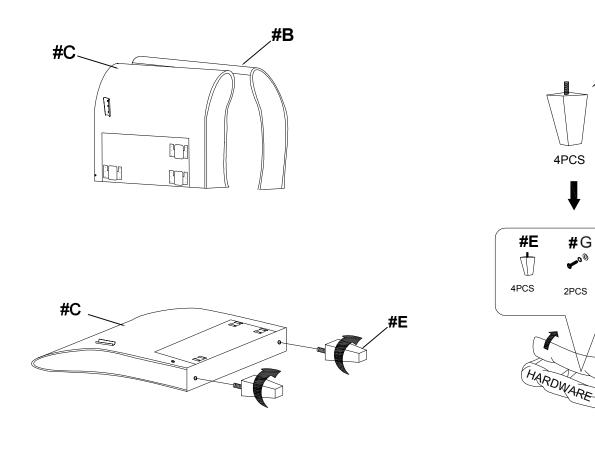


#E

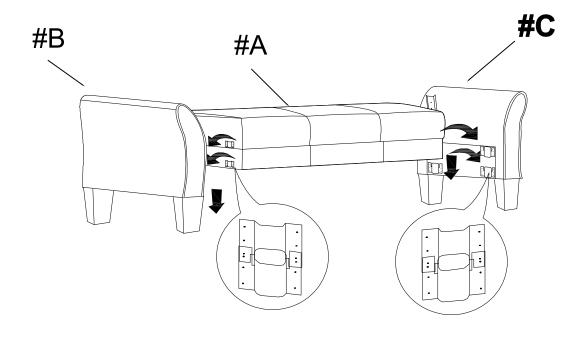
#H

1PCS

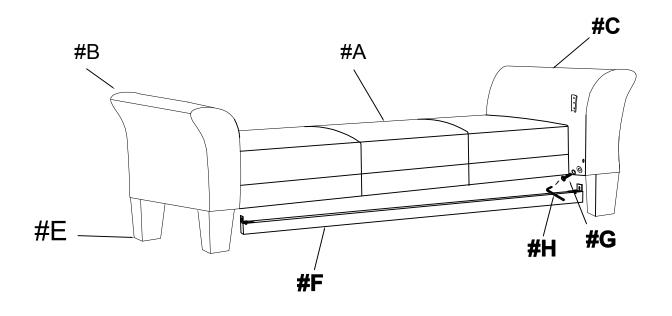
#### STEP 2:



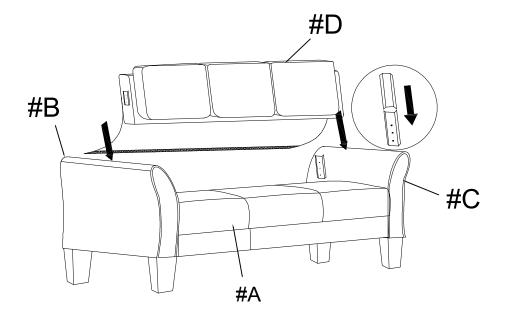
# STEP 3:



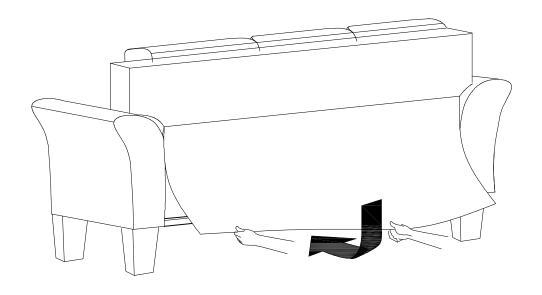
## STEP 4:

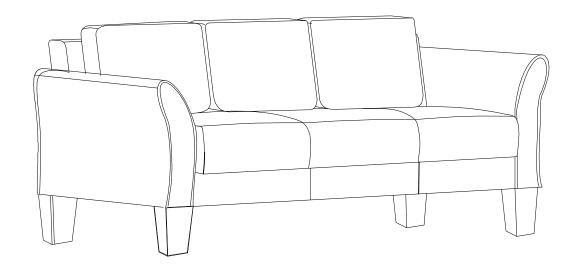


# STEP 5:



# STEP 6:





#### Care instruction for Linen - like furniture:

In order to maintain the original appearance of your Linen - like furniture, please follow below simple care procedures:

- Avoid exposing furniture directly to sunlight or heating or heating conditioning outlets. Sunlight and or exposure to heating and air conditioning outlets will fade/damage Linen - like.
- Do not place your upholstered furniture too close to windows, radiators, or vents, and be sure to use windows, radiators, or vents.
- Vacuum or wipe with a cloth regularly to remove dust.



For items used on wooden floor, hard surfaces or carpets, it is recommended to install protective pads under all legs and supports to avoid/prevent from damages/scratches and discoloration.