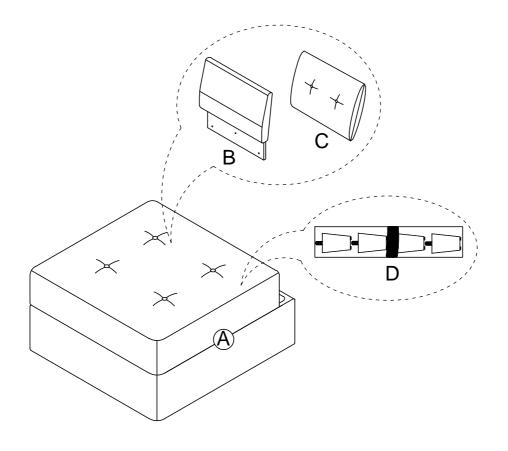


ITEM NO: 9557BUE-AC ARMLESS CHAIR WITH STORAGE

NO.	PARTS LIST	QTY	DESCRIPTION	NO.	PARTS LIST	QTY	DESCRIPTION
А	XXXXXXXXXXXXXXXXXXXXXXXXXXXXXXXXXXXXXX	1	Seat Frame	F		3	Allen Bolt øM8*35
В		1	Back Rest	G	0	3	Flat Washer M8*¢22*1.5mm
С	(++)	1	Back Cushion	Н	0	3	Lock Washer M8
D		4	Plastic Leg 65*65*118mm	I		1	Allen Key M5*100*50mm
Е	€	4	Washer	К		2	Clamp 60*40*5mm

STEP 1: Take out Back Rest(B), Back Cushion(C), Plastic leg(D), Washer(E), Allen Bolt(F), Flat Washer(G), Lock Washer(H), Allen Key(I), Clamp(K) from the bottom.

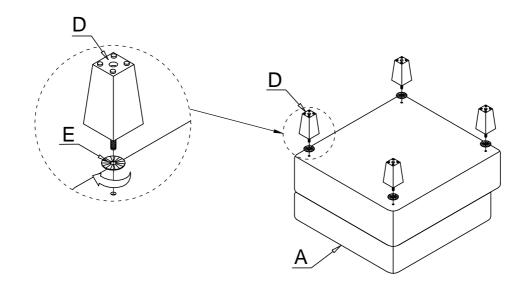


MADE IN VIETNAM Page: 1/4

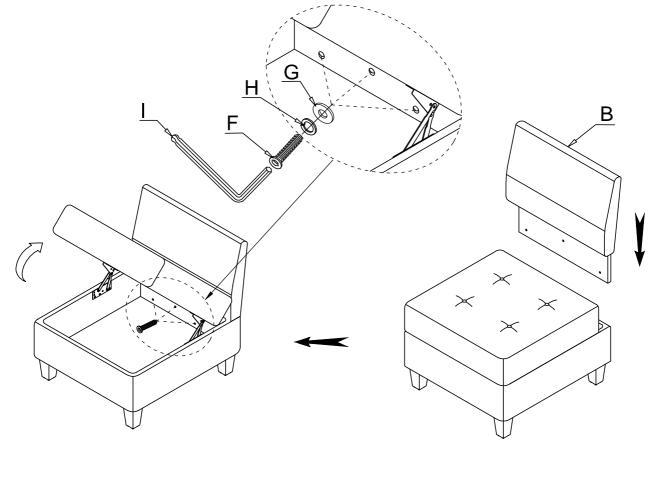


ITEM NO: 9557BUE-AC ARMLESS CHAIR WITH STORAGE

STEP 2:



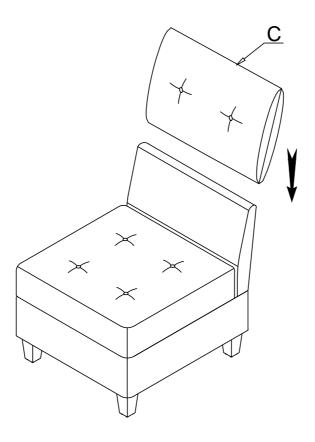
STEP 3:



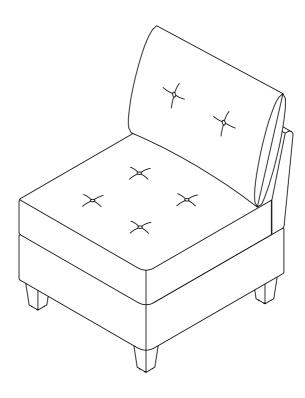


ITEM NO: 9557BUE-AC ARMLESS CHAIR WITH STORAGE

STEP 4:



STEP 5:



CARE INSTRUCTION FOR FABRIC FURNITURE

In order to maintain the original appearance of your fabric funiture, please follow below simple care procedures.

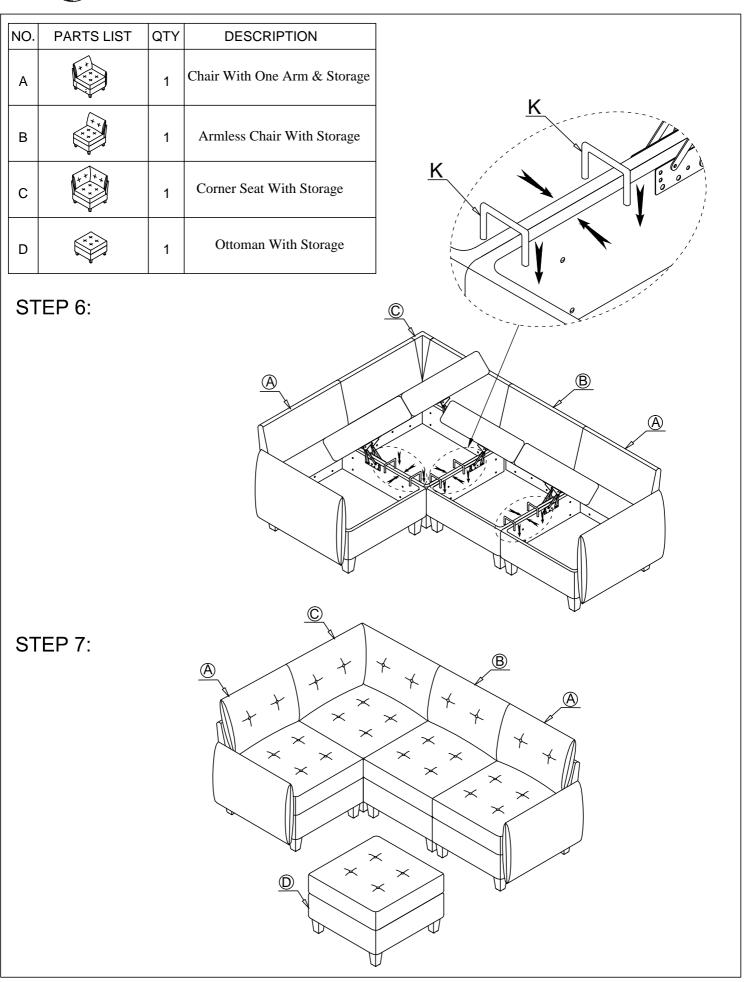
°Avoid exposing furniture directly to sunlight or heating and air conditioning outlets. Exposure to sunlight or heating and air conditioning outlets will fade/damage fabric.

°Wipe gently with a damp soft cloth to remove dust, dirt and any grime build up.

MADE IN VIETNAM Page: 3/4



ITEM NO: 9557BUE-AC ARMLESS CHAIR WITH STORAGE



MADE IN VIETNAM